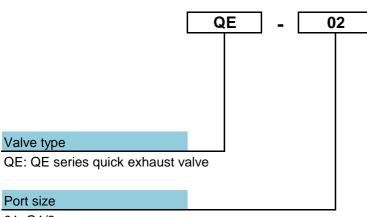


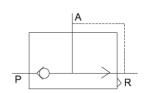
QE Series Quick Exhaust Valve:

1.Ordering Code:



FESCOLO Quick exhaust valve
MODEL: QE-02 GI/4
SET PRESS.: 0--1.0MPa

01: G1/8 02: G1/4 03: G3/8 04: G1/2



2. Characteristics:

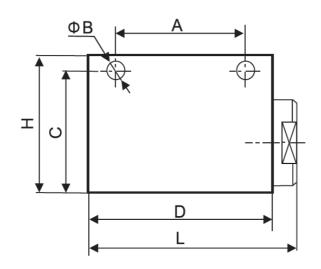
- 1) The QE series quick exhaust valve is generally installed on the pipeline between the cylinder and reversal valve and near cylinder, which directly discharge the air from cylinder without passing the reversal valve and thusto achieve the goal of fast reversion of cylinder
- 2) The effect on improving cylinder speed is especially obvious.
- 3) Different thread types can be offered according to customers' requirements, e.g.: PT, NPT etc.

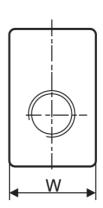
3. Specification:

Item	QE-01	QE-02	QE-03	QE-04	QE-06					
Applicable medium	Filtered compressed air									
Working pressure	0~0.95 MPa									
Temperature range	0°C~60°C									
Port size	Port size G1/8		G3/8	G1/2	G3/4					
Effective sectional area 16mm ²		27.5mm ²	38mm ² 71mm ²		72.5mm ²					



4. Overall and Dimension Sheet:





Model	Bore	L	W	н	Α	В	С	D
QE-01	G1/8	46	20	32	30	4.3	27	40
QE-02	G1/4	62	25	40	39	5.6	33.5	55
QE-03	G3/8	62	25	40	39	5.6	33.5	55
QE-04	G1/2	98	38	64	60	8.5	51	90
QE-06	G3/4	98	38	64	60	8.5	51	90