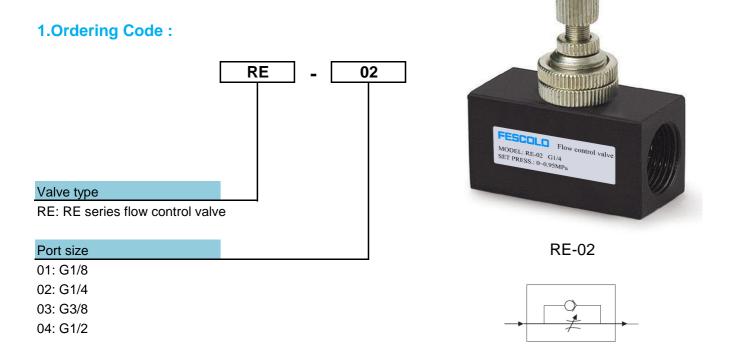


RE Series Flow Control Valve:



2. Characteristics:

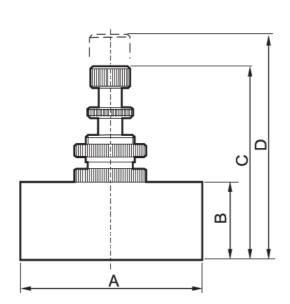
- 1) The RE series flow control valve is a type of valve which regulates the flow or pressure of a fluid.
- 2) They normally respond to signals generated by independent devices such as flow meters or temperature gauges.
- 3) Different thread types can be offered according to customers' requirements, e.g.: PT, NPT etc.

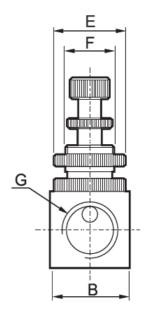
3. Specification:

Item	RE-01	RE-02	RE-03	RE-04				
Applicable medium	Filtered compressed air							
Working pressure	0~0.95 MPa							
Temperature range	0℃~60℃							
Port size	G1/8	G1/4	G3/8	G1/2				



4. Overall and Dimension Sheet:





Model	А	В	С	D	E	F	G
RE-01	45	19	43	50	Φ19	M14×1	G1/8
RE-02	45	19	43	50	Φ19	M14×1	G1/4
RE-03	55	25	55	62	Φ25	M18×1	G3/8
RE-04	55	25	55	62	Ф25	M18×1	G1/2