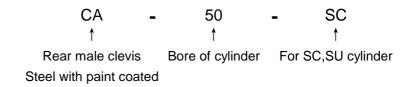


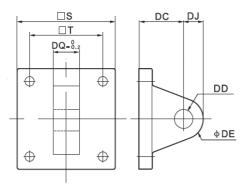
Mounting Brackets for SC,SU Standard Cylinder:

a) CA Rear Male Clevis Mount for SC, SU series cylinder



Ordering Code:





Symbol/Bore	32	40	50	63	80	100	125	160	200
S	48	50	62	75	94	112	140	180	220
Т	33	37	47	56	70	84	110	140	175
DC	34	34	34	34	48	48	50	55	60
DD	14	14	15	15	20	20	25	30	30
DE	12	14	14	14	20	20	25	30	30
DJ	14	14	15	15	20	20	25	30	30
DQ	16	20	20	20	32	32	70	90	90

b) CB Rear Female Clevis Mount for SC, SU series cylinder



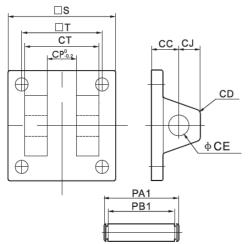
Ordering Code:

CB - 50 - SC

↑ ↑ ↑

Rear Female clevis Bore of cylinder For SC,SU cylinder

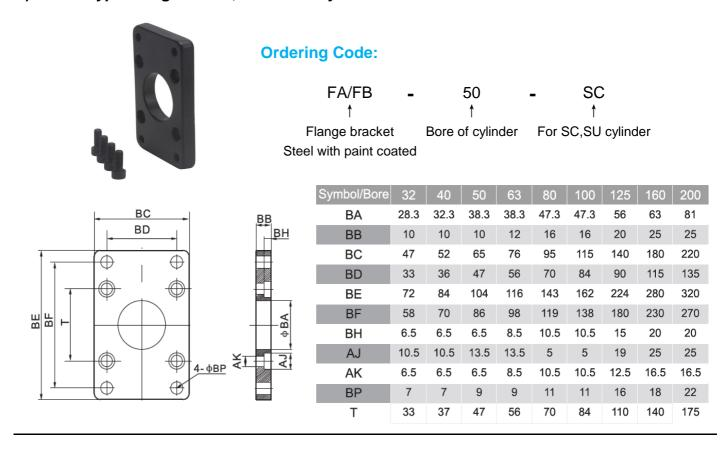
Steel with paint coated



Symbol/Bore	32	40	50	63	80	100	125	160	200
CC	19	19	19	19	32	32	50	55	60
CD	5	5	3	2	8	8	25	30	30
CE	12	14	14	14	20	20	25	30	30
CJ	13	13	15	15	21	21	25	30	30
CP	16	20.5	20.3	20.3	32.3	32.3	70	90	90
CT	32	44	52	52	64	64	120	160	160
PAI	41	51.8	60.3	60.3	73.8	73.8	130	170	170
PBI	33.5	45.8	54	54	65.5	65.5	121.5	161.5	161.5
S	48	50	62	75	94	94	140	180	220
Т	33	37	47	56	70	70	110	140	175



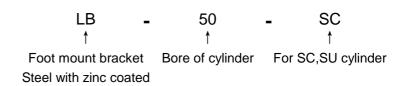
c) FA/FB Type Flange for SC, SU series cylinder

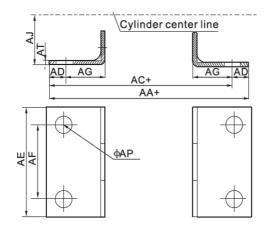


d) LB Foot Mount Bracket for SC, SU series cylinder



Ordering Code:





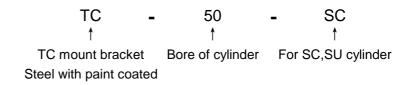
Symbol/Bore	32	40	50	63	80	100	125	160	200
AA	153	169	173	184	199	210	249	328	380
AC	134	140	149	158	167	174	213	288	320
AD	9.5	14.5	12	13	16	18	18	20	30
AE	50	57	68	80	97	112	140	180	220
AF	33	36	47	56	70	84	90	115	135
AG	20.5	23.5	28	31	30	30	45	60	70
AJ	28	30	36.5	41	49	57	90	115	135
AP	9	12	12	12	14	14	16	18	22
AT	3	3	3	3	4	4	8	8	10

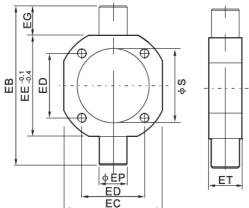


e) TC Bracket for SC,SU series cylinder



Ordering Code:





Symbol/Bore	40	50	63	80	100	125	160	200
EB	113	126	138	164	182	210	264	336
EC	63	76	88	114	132	160	200	240
. ED	37	47	56	70	84	110	140	175
EE	63	76	88	114	132	160	200	240
EG	25	25	25	25	25	25	32	48
EP	25	25	25	25	25	25	32	37
ET	30	30	30	30	40	30	38	44
S	45.5	55.5	68.5	87.5	107.5	134.5	172.5	212.5

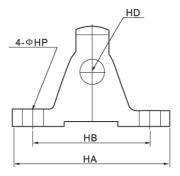
f) TC-M Type Bracket for SC,SU series cylinder

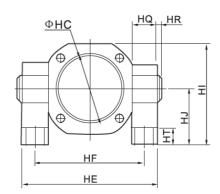


Ordering Code:

TC-M - 50 - SC

TC-M mount bracket Bore of cylinder For SC,SU cylinder Steel with paint coated





Syml	bol/Bore	НА	НВ	HC	HD	HE	HF	HI	HJ	HQ	HR	HT	HP
	40	110	80	45.5	22	109	86	81.5	50	23	2	12	12
	50	110	80	55.5	22	122	99	88	50	23	2	12	12
	63	110	80	68.5	22	134	111	94	50	23	2	12	12
	80	120	85	87.5	22	160	137	127	70	23	2	14	14
	100	120	85	107.5	22	178	155	136	70	23	2	14	14